

No wonder Lara people say they have the best of both worlds.







Grand Lakes Playgrounds & Walking Trails - 3 mins











Lara Town Centre - 5 mins

Lara is the ideal place to enjoy a relaxed country lifestyle with many of the comforts of city living.

A wide range of established local services and amenities are close at hand, including shopping, dining, school, pre-school, health, sport and recreation.

Hovells Creek meanders through the centre of town, while internationally-recognised attractions such as Serendip Wildlife Sanctuary, the You Yangs Regional Park and the Limeburners Bay bird sanctuary are only minutes away.

It's an easy road or rail trip to both Melbourne and Geelong.

Additional services and amenities are planned in the Lara West Growth Area to keep pace with future residential development, including new schools, community centres and sports facilities. Ultimately the Growth Area will be home to approximately 10,000 people.





Enjoy a natural landscape.

- Lot sizes at Lara Lakes range from approximately 350m2 to 750m2
 - More than 70 lots enjoy lake or parkland frontage
- Land adjacent to Lara Lakes has been set aside for a future primary school and community centre

This is your chance for a new beginning at Lara Lakes.

STANDARD LARA LAKES INCLUSIONS











Developer solar panel rebate






As one of Australia's largest urban centres, Geelong provides the perfect environment to achieve an ideal work/life balance.











Whether it's an easy 20 minute drive to the Geelong CBD, a 45-minute ride to Melbourne on the frequent V/Line train service or jetting away on holidays from nearby Avalon Airport, you always feel connected in Lara.

Fill your weekends with fun and adventure as you explore the endless coastline, visit award-winning wineries or enjoy the big events at GMHBA Stadium.

The Geelong region has it all, including worldclass education from pre-school to university and renowned medical and research institutions. And everything's within easy reach.







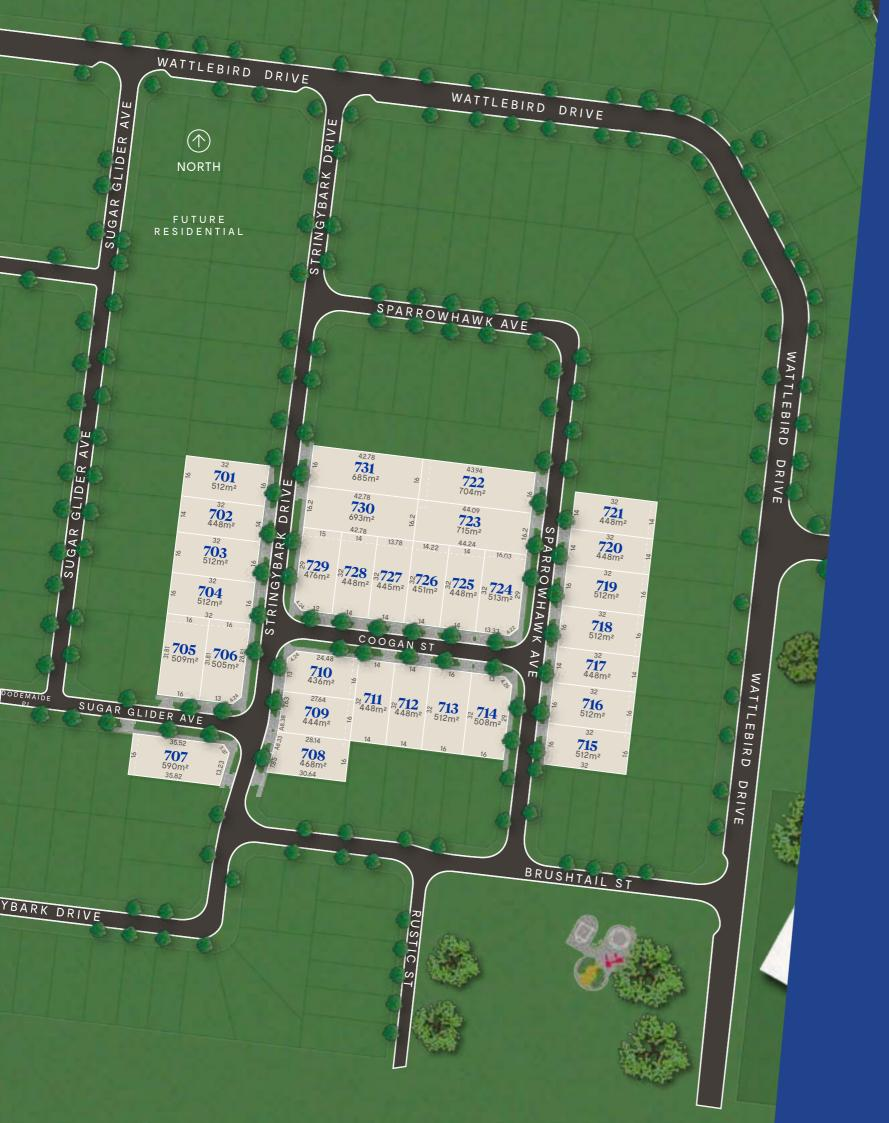


Street	Area m²
Stringybark Drive	512
Stringybark Drive	448
Stringybark Drive	512
Stringybark Drive	448
Stringybark Drive	512
Stringybark Drive	512
Stringybark Drive	448
Stringybark Drive	684
Sparrowhawk Avenue	476
Sparrowhawk Avenue	448
Sparrowhawk Avenue	441
Sparrowhawk Avenue	436
Sparrowhawk Avenue	448
Sparrowhawk Avenue	508
	Stringybark Drive Sparrowhawk Avenue Sparrowhawk Avenue Sparrowhawk Avenue Sparrowhawk Avenue Sparrowhawk Avenue

Lot	Street	Area m²
615	Sparrowhawk Avenue	702
616	Sparrowhawk Avenue	448
617	Sparrowhawk Avenue	448
618	Sparrowhawk Avenue	512
619	Sparrowhawk Avenue	426
620	Sparrowhawk Avenue	579
621	Sparrowhawk Avenue	621
622	Sparrowhawk Avenue	490
623	Sparrowhawk Avenue	448
624	Sparrowhawk Avenue	448
625	Sparrowhawk Avenue	448
626	Sparrowhawk Avenue	448
627	Sparrowhawk Avenue	448
628	Sparrowhawk Avenue	476

Prices inclusive of GST and calculated in accordance with the margin scheme





Lot	Street	Area m²
701	Stringy Bark Drive	512
702	Stringy Bark Drive	448
703	Stringy Bark Drive	512
704	Stringy Bark Drive	512
705	Sugar Glider Ave	509
706	Sugar Glider Ave	505
707	Stringy Bark Drive	590
708	Stringy Bark Drive	468
709	Stringy Bark Drive	444
710	Stringy Bark Drive	436
711	Coogan Street	448
712	Coogan Street	448
713	Coogan Street	512
714	Coogan Street	508
715	Sparrowhawk Ave	512
716	Sparrowhawk Ave	512

Lot	Street	Area m²
717	Sparrowhawk Ave	448
718	Sparrowhawk Ave	512
719	Sparrowhawk Ave	512
720	Sparrowhawk Ave	448
721	Sparrowhawk Ave	448
722	Sparrowhawk Ave	704
723	Sparrowhawk Ave	715
724	Coogan Street	513
725	Coogan Street	448
726	Coogan Street	451
727	Coogan Street	445
728	Coogan Street	448
729	Coogan Street	476
730	Stringy Bark Drive	693
731	Stringy Bark Drive	685

Prices inclusive of GST and calculated in accordance with the margin scheme





Lot	Street	Area m²
801	Stringybark Drive	552
802	Stringybark Drive	521
803	Stringybark Drive	514
804	Stringybark Drive	400
805	Stringybark Drive	400
806	Stringybark Drive	400
807	Stringybark Drive	518
808	Stringybark Drive	728
809	Stringybark Drive	622
810	Brushtail Street	415
811	Brushtail Street	392
812	Rustic Street	463
813	Rustic Street	413
814	Rustic Street	347
815	Rustic Street	347
816	Rustic Street	347
817	Rustic Street	438

Lot	Street	Area m²
818	Stringybark Drive	474
819	Brushtail Street	448
820	Brushtail Street	400
821	Brushtail Street	344
822	Brushtail Street	356
823	Brushtail Street	420
824	Brushtail Street	365
825	Brushtail Street	358
826	Brushtail Street	358
827	Brushtail Street	358
828	Brushtail Street	358
829	Brushtail Street	403
830	Wattlebird Drive	528
831	Wattlebird Drive	528
832	Wattlebird Drive	462
833	Wattlebird Drive	528
834	Wattlebird Drive	528

Prices inclusive of GST and calculated in accordance with the margin scheme



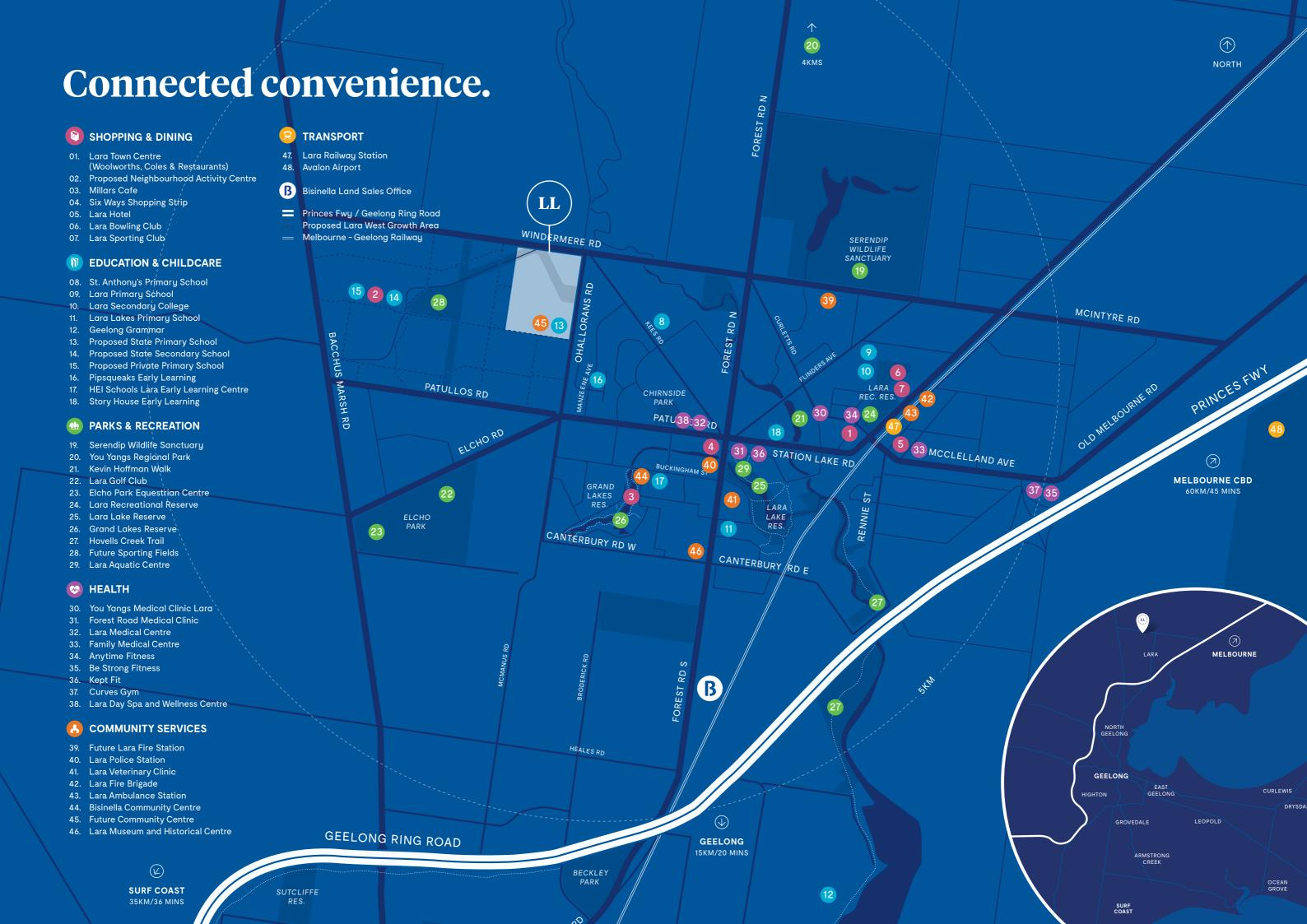


Street	Area m²
Sugar Glider Ave	416
Sugar Glider Ave	411
Sugar Glider Ave	507
Sugar Glider Ave	448
Sugar Glider Ave	512
Sugar Glider Ave	532
Sugar Glider Ave	539
Dodemaide Place	768
Dodemaide Place	448
Sugar Glider Ave	448
Sugar Glider Ave	448
	Sugar Glider Ave Dugar Glider Ave Sugar Glider Ave Dodemaide Place Dodemaide Place Sugar Glider Ave

Lot	Street	Area m²
1016	Sugar Glider Ave	448
1017	Sugar Glider Ave	509
1018	Sugar Glider Ave	504
1019	Sugar Glider Ave	512
1020	Sugar Glider Ave	512
1021	Sugar Glider Ave	448
1022	Sugar Glider Ave	512
1023	Sugar Glider Ave	448
1024	Sugar Glider Ave	512
1025	Sugar Glider Ave	512
1026	Sugar Glider Ave	448
1027	Sugar Glider Ave	512
1028	Sugar Glider Ave	448
1029	Sugar Glider Ave	512

Prices inclusive of GST and calculated in accordance with the margin scheme





Building Guidelines & Inclusions Lara Lakes has building guidelines to ensure that quality homes and landscaping are implemented, creating a quality estate for the benefit of its future residents. This document is in summary form only for information purposes. The full terms and conditions of the building guidelines are contained in the contract of sale for lots in Lara Lakes and should be read and advice obtained from a legal

Building

DWELLING TIME RESTRICTION

House construction must commence within two years and completed within three years of settlement of the land.

BUILDING ENVELOPES

Please refer to the Plan of Subdivision to confirm if your lot is affected by a neighbourhood design envelope.

NO UNIT DEVELOPMENT

Only a single dwelling is allowed to be constructed on any lot.

BUILDING MATERIALS

All external walls (except windows and doors) must be constructed from items in tables A, B and C in the Memorandum of Common Provisions (a copy of which is contained in the contract of sale), provided that the sum of items in each table does not exceed the following percentages of the total external walls of the dwelling (excluding windows and doors):

Table A (100% maximum)

- · Brick.
- Brick veneer.
- Stone.
- Rendered concrete.
- · Rendered brick.

Table B (40% maximum)

- Timber.
- · Painted fibre cement weatherboard.
- · Rendered fibre cement sheet.
- · Rendered foamboard.

Table C (20% maximum)

- · Concrete.
- · Painted fibre cement siding.
- · Cladding.

No external construction with any second hand materials is permitted.

SHEDS AND EXTERNAL FIXTURES

A shed is defined as an external shed that is not part of your house.

A shed must not exceed 3.6 metres in height above natural ground.

A shed must be constructed of pre-coated steel or brick walls with a pre-coated steel or tiled roof.

GARAGE AND CARPORTS

Carports are not permitted on any lot.

Any freestanding garage constructed on α lot must match the roof and materials of the house.

CROSSOVERS AND DRIVEWAYS

Crossovers are included.

Driveways must be installed within 21 days from the issue of the certificate of occupancy for the house.

Driveways must be constructed from:

- · Concrete
- · Brick
- Paving blocks
- · Patterned concrete
- · Exposed stone concrete

Crushed rock driveways are not permitted.

Site Management

RUBBISH

Rubbish must be stored in a suitable receptacle for containing and disposal of rubbish.

Please ensure that your builder has allowed for a mini skip or similar receptacle.

In the event of non-compliance the lot owner may be liable to pay \$330 per week for uncontained rubbish during the construction of their house.

PARKING VEHICLES

The parking of commercial vehicles, caravans or recreational vehicles must be kept from public view unless located behind the wing fence.

NO VEHICLE REPAIRS ON THE STREET

A lot owner must not carry out any vehicle repairs which are in the public view.

VACANT LOTS

It is the responsibility of the owner of a property to ensure that all vacant lots are kept clear from all rubbish and/or building debris.

Vacant lots must not be used for storage of any personal property including building materials and vehicles.

Fencing and Landscaping

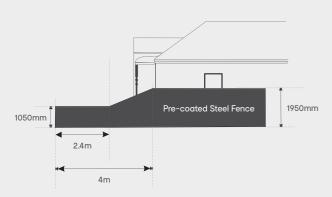
FENCING

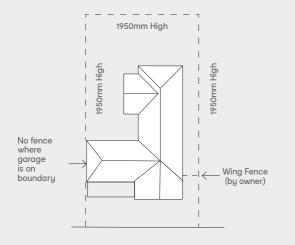
The developer will supply boundary fencing in accordance with the fencing plan (a copy of which is contained in the contract of sale) upon completion of the house.

The owner must supply and install any wing fences prior to certificate of occupancy so that the backyard is not visible from the street.

All boundary fencing will be 1.95m high.

All wing fences or gates must be at least 1.8m high.





Boundary fencing between allotments (fence will taper to 1050mm commencing at the point located 4m from the boundary).

LANDSCAPING

Residents are encouraged to use sympathetic and hardy landscape materials such as local native plants, timber elements, gravel (excluding driveways) and stones or exposed aggregate concrete as paving, and mulch to create a natural garden setting.

LANDSCAPING (CONT.)

- 1. At least 50% of the front garden area should comprise of permeable surfaces such as:
 - Drought resistant lawn
 - Lawn alternative such as artificial grass, groundcovers, river pebbles, Lilydale toppings etc.
 - · Garden beds with trees, shrubs etc.

 If seed is used, turf should have grown to cover at least 90% of the grassed area.
- 2. Garden beds must be mulched with either pine bark (or similar), stone or pebble.
 - Bare dirt must not be visible.
- All garden beds should be edged using timber, masonry or steel edging and should be densely planted to ensure good coverage of growth. Empty spaces between plants should be avoided:

Nature strip should be constructed from one of the following materials:

- Gravels that have an average stone size of six
 (6) eight (8) millimetres and are well graded (i.e. include a mix of stone chip and fines) to enable compaction to a surface that does not shift.
- Grass;
- Anakie granitic blend;
- · Fine orange gravel;
- · Liludale toppings; or
- Tuscan toppings

Owners should also enquire with the City of Greater Geelong to ensure that the chosen nature strip material complies with Council requirements.

Bonds

LANDSCAPING BOND

A \$2,000 bond is to be paid at settlement to ensure these conditions are met. Upon completion of your new home, landscaping and fencing, please request a Bond Release Form from our office. A member of the approvals team will verify compliance. The bond will then be returned to you by our solicitor.

If you are liable for any amounts for non-compliance (such as rubbish not being contained), it will be deducted from the bond and the balance will then be forwarded to you.

Inclusions



FULLY SERVICED LOTS

All services such as sewer, water, power, natural gas and telecommunications



HIGH SPEED BROADBAND

Optic fibre telecommunications provided by Opticomm



FENCING

Pre-coated steel fencing with grey sheeting and posts with an estimated value of \$4,500. Fencing includes all side and rear boundary fences, except where the garage is on the boundary.



DEVELOPER SOLAR PANEL REBATE

\$1,000 Solar Panel Rebate for buyers that install solar panels (5kW) within 3 months of construction (see details below).



LAYBACKS AND CROSSOVERS

The layback and crossovers are provided as part of the development. If you require your layback and crossover in a different location, please contact us to establish if this can be achieved.



PROTECTIVE GUIDELINES

Guidelines and restrictions have been incorporated to ensure that a quality estate is created for the benefit of residents.

How to Purchase a Lot



Choose your lot

You may place a lot on hold for 7 days to provide you time to consider your purchase.



Provide your details

- The full name, residential address (not PO Box), email address and telephone number of each purchaser.
- The details of legal representative (i.e. solicitor/conveyancer of the purchaser to whom the contract of sale will be sent.



Pay 5% Deposit

We only accept payment by direct deposit to our solicitor trust account.



Contracts issued

Contracts will then be forwarded to your legal representative.



Buyers who purchase a lot in Lara Lakes and install solar panels within 3 months of construction may be eligible to receive a \$1,000 rebate from Bisinella.



Buy a lot at Lara Lakes



Complete your home



Install Solar Panels (Min 5kW solar system)



Complete your landscaping



Submit Bond & Rebate form on completion



Receive your \$1,000 Rebate and \$2,000 Bond Return!

For full terms and conditions about the solar panel rebate buyers are encouraged to contact Bisinella's sales office.

For more information:

Please contact the Bisinella Developments land sales office if you have any questions or concerns. Bisinella Head Office – Email sales@bisinella.com.au

Trusted partners.

THE PARTNERS

Lara Lakes is a joint venture presented by Bisinella Developments and The Costa Property Group.

THE DEVELOPER

As a 56-year-old family-run business, Bisinella Developments has earned an enviable reputation for the vibrant new communities we create across the Geelong region.

We take great pride in the superior quality of Bisinella residential estates and we back it up with our unwavering focus on exemplary customer service and support.

The Bisinella team passionately supports the growth and prosperity of the greater Geelong region by delivering employment opportunities and actively supporting many local community organisations.

If you choose to buy land and build your dream home in a
Bisinella estate, we like to think of ourselves as the key
that opened the door to your new community.

"The key to your community"

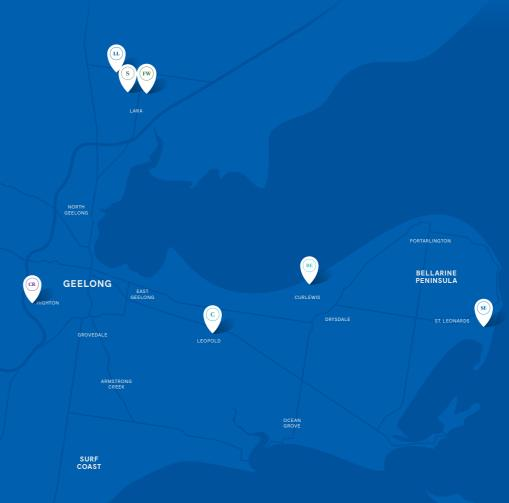




With many Bisinella estates throughout the Geelong region, you'll be sure to find the right community for you.

Whether you're after beautiful bay views or a convenient rural escape, there's something to suit every lifestyle.

bisinella.com.au





bisinella.com.au

Sales enquiries email sales@bisinella.com.au or call Shane Ruffin 0413 804 523 Monday to Friday 9am-5pm

The materials set out above have been produced prior to detailed design and construction, are for illustration purposes only and do not constitute a representation by the Vendor (or its employees/agents/consultants) in respect to the size, form, layout or timing of the development in any manner. The materials set out above are subject to change at any time without prior or subsequent notice. Purchasers should not rely on their materials in any way. Changes may be made to detail layouts during the development by the Vendor, including to meet planning requirements. Purchasers must make and rely on their own enquiries. All final area dimensions of any lot sold will be as provided in the contract of sale and may differ from those in the materials.